

Auto Lensmeter



THE ART OF EYE CARE

More than dependable, beautiful as well

The Auto Lensmeter LM-7P/7 has established a new standard by NIDEK. Both design and user interface have been improved for simplified operation to expand utility of the instrument while maintaining the highly valued measurement principles, functionality and quality.

We invite you to experience the LM-7 series of Auto Lensmeter that combine the dependable functions and beauty in your facility.

Hartmann sensor with 108 measurement points

The LM-7P/7 utilizes simultaneous measurement of 108 data points within the nosepiece. This advanced measurement principle allows faster and easier data acquisition with greater accuracy and reliability.


Green measurement light

Green light close to the ISO standard gives more precise measurement values without Abbe number compensation.

Automatic lens type detection

Placing the lens on the nosepiece activates the auto lens detection function to automatically determine the lens type and switch to the correct measuring mode.

Auto Lensmeter LM-7P/7



Conventional



Unable to determine the direction of the reading point without moving th



lens around.

Unable to detect

the reading point

nediately





the direction of the reading point.

Instantly decides

LM-7P/7

Detects the reading point immediately





as well



Prism layout function

Entering the prism prescription value in advance allows easy marking of lenses at the prism prescription position, by just following the target shown on the screen.



Vertical 5.7-inch color LCD touch screen

The adoption of touch screen achieves ideal layout display, superior in operation and visibility. The unique vertical design gives a sophisticated impression and greater function. Moreover, you can choose a favorite background color from many choices. By pressing an area replacement button, the alignment circle on the screen can be moved vertically. This ensures optimal operation depending on the operator's position.



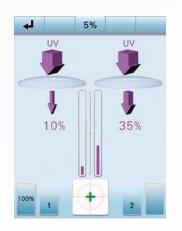
Enhanced data communication capability

The LM-7 series has one RS-232C port and two USB ports as standard. Optional LAN/WLAN connections are also available, which greatly expand data communication capability.

NIDEK refraction products allow for quick and easy wireless data transfer* using the Eye Care card, WLAN or infrared communication. This is helpful for eliminating paper printouts and complicated wired connections.

Scale mode function

Pupillary distance such as the LPD/RPD and PD can be measured easily by aligning the marked glasses to the scale displayed on the screen. Screen color can be changed to black or white depending on marking color for greater visibility.



UV transmittance measurement

UV transmittance is presented as an intuitive display from 0 to 100% of central wavelength 365 nm (UV-A) in 1 or 5% increments. A comparison of two lenses can be easily displayed.



High-speed line printer with auto cutter

The LM-7P features a high-speed printer with easy-to-read printouts. Measurement data is simply and logically presented for easy explanation.

Measured data can be output as QR code. By reading this QR code, the operator can input measured data to PC. It can be also read by the NIDEK Intelligent Blocker* to prevent failure in processing. *Availability is limited to a particular model.



This configuration is just an example. Please contact NIDEK for further information *The specifications for wireless data transfer differ according to each product and from country to country. The requirements also differ depending on the method of wireless data transfer.

Sample printout (LM-7P)

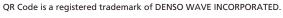


LM-7P/7 Specifications

Model	LM-7P	LM-7
Measurement range		
Sphere (Spectacle lenses)	-25.00 to +25.00 D	
Sphere (Contact lenses)	-25.00 to +25.00 D (BC=6.00 to 9.00)	
	(0.01/0.06/0.12/0.25 D increments)	
Cylinder	0.00 to ±10.00 D (-, MIX, +)	
	(0.01/0.06/0.12/0.25 D increments)	←
Axis	0 to 180° (1° increments)	
ADD	+0.40 to +10.00 D (first add, second add)	
	(0.01/0.06/0.12/0.25 D increments)	
Prism	0.00 to 20.00∆	
	(0.01/0.06/0.12/0.25∆ increments)	
Prism mode	Δ, θ , Base in/out, Base up/down	←
PD measurement	15.0 to 42.5 mm (monocular), Single vision PD,	
(Scale mode function)	Progressive lens far vision PD	←
UV transmittance	0 to 100% (1 or 5% increments)	
	with central wavelength 365 nm (UV-A)	<i>←</i>
Measuring time	0.1 second ±10% (minimum)	←
Measurable lens diameter		
Spectacle lenses	ø20 to 120 mm	←
Contact lenses	Larger than the inner diameter of the nosepiece (ø5 mm)	
Measurable transmittance	10% and more (20% and more for ±15.00 to ±25.00 D)	←
Compensation function for	The Abbe number is changeable in the range of 20 to 60.	
high index lenses		←
Marking system	Ink cartridge type, Ink pad type (optional)	←
	528 ±15 nm (green), 365 ±5 nm (UV) / 108 within nosepiece	←
Display	5.7-inch color full graphic TFT-LCD,	
	640 x 480 dots with LED backlight	←
Printer	Thermal line printer with auto cutter (paper width: 58 mm)	Not available
Interface	RS-232C: 1 port	
	USB: 2 ports	
	LAN: 1 port (optional)	←
	Wireless LAN (WLAN)* (optional)	
Power supply	100 to 240 V AC, 50/60 Hz	←
Power consumption	50 VA	←
Dimensions/mass	200 (W) x 240 (D) x 410 (H) mm / 4.0 kg	200 (W) x 240 (D) x 410 (H) mm / 3.7 kg
	7.9 (W) x 9.4 (D) x 16.1 (H)" / 8.8 lbs.	7.9 (W) x 9.4 (D) x 16.1 (H)" / 8.2 lbs.
Standard accessories	Power cord, Dust cover, Nosepiece for contact lenses,	Power cord, Dust cover, Nosepiece for contact lenses,
	Measuring Progressive Power Lenses explanation guide,	Measuring Progressive Power Lenses explanation guide
	Printer paper	
Optional accessories	Ink cartridge (red, blue), Ink pad type marking unit (red, blue),	
	Communication cable (RS-232C, USB), LAN board,	
	LAN communication cable, WLAN module, Foot switch,	←
	Barcode scanner, Magnetic card reader, Eve Care card	
	barcoue scanner, Magnetic card reader, Eye Care Card	

*Only for the countries (regions) certified by the Radio Law

Product/model name: AUTO LENSMETER LM-7/LM-7P Brochure and listed features of the device are intended for non-US practitioners. Specifications may vary depending on circumstances in each country. Specifications and design are subject to change without notice.





HEAD OFFICE (International Div.)

34-14 Maehama, Hiroishi-cho, Gamagori, Aichi 443-0038, JAPAN TEL: +81-533-67-8895 URL: www.nidek.com [Manufacturer]

TOKYO OFFICE (International Div.) 3F Sumitomo Fudosan Hongo Bldg., 3-22-5 Hongo, Bunkyo-ku, Tokyo 113-0033, JAPAN TEL: +81-3-5844-2641 URL: www.nidek.com

NIDEK INC. 2040 Corporate Court, TEL: +1-408-468-6400 +1-800-223-9044

San Jose, CA 95131, U.S.A. (US Only) URL: usa.nidek.com

NIDEK S.A. Ecoparc,

9 rue Benjamin Franklin, 94370 Sucy En Brie, FRANCE TEL: +33-1-49 80 97 97 URL: www.nidek.fr

NIDEK TECHNOLOGIES S.R.L. Via dell'Artigianato,

6/A, 35020 Albignasego (Padova), ITALY TEL: +39 049 8629200/8626399 URL: www.nidektechnologies.it

NIDEK (SHANGHAI) CO., LTD. Rm3205,Shanghai Multi Media Park, No.1027 Chang Ning Rd, Chang Ning District, Shanghai, CHINA 200050 TEL: +86 021-5212-7942 URL: www.nidek-china.cn

NIDEK SINGAPORE PTE. LTD. 51 Changi Business Park Central 2, #06-14, The Signature 486066, SINGAPORE TEL: +65 6588 0389

URL: www.nidek.sg